

CIVIL MEDIATION LEGISLATIVE DECREE 28/2010

STATISTICS FOR THE PERIOD

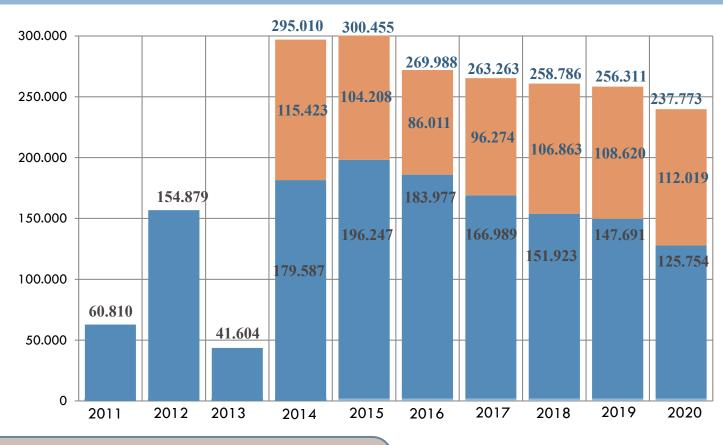
JANUARY 1ST – DECEMBER 31ST 2020



Incoming mediations

Statistical projection

March 2011 – December 2020



In the comparison between years, is has to be taken into account that:

- From 13 December 2012 to 30 September 2013 the compulsory attempt at conciliation was suspended;
- In 2012 there were approximately 45.000 mediations (an average of 11.165 per quarter) for damages from circulation of vehicles and boats, this subject matter is no longer mandatory as of September 20, 2013

Incoming mediations

Incoming mediations for some mediation firms, statistical «outlier»

2020

Data by subject matter

Γ
Condominium
Property
Partition
Wills and inheritance
Family covenants and agreements
Lease
Loans
Business rents
Medical malpractice damages
Libel
Insurance contracts
Bank contracts
Financial contracts
Other proceedings (non mandatory mediations)
Breach of contractual obligations due to COVID
containment measures d.l.6 / 20 art. 3 co. 6bis
and 6ter
Tota

January 1 st – December 31 st 2020				
INITIAL PENDING	INCOMING	RESOLVED	FINAL PENDING	
13.492	14.910	12.911	15.491	
18.292	19.573	16.705	21.161	
7.194	6.913	5.926	8.181	
5.723	6.818	5.656	6.884	
182	110	93	199	
10.435	16.424	14.053	12.807	
1.295	1.854	1.646	1.504	
1.583	1.157	978	1.762	
4.963	4.796	4.396	5.363	
829	1.339	1.168	1.000	
6.956	11.451	11.170	7.237	
16.902	15.318	12.954	19.266	
3.229	3.679	3.475	3.432	
20.497	20.908	18.112	23.293	
	504	195	309	
111.572	125.754	109.437	127.889	

The comparison of incoming mediations between 2020 and 2019 shows a decrease of about 15%; the data is the result of the marked decline in the first half of the year caused by the Covid-19 health emergency (-29%) and the increase in the second half (71,774 incomings in 2020 against 70,799 in 2019).

In 2020, and more markedly from the third quarter, the number of incoming mediations for insurance disputes classified as statistical "outlier" increased

Data by subject matter: focus on insurance contracts

2020

Following the decision no. 19596 of 18.09.2020 of the Supreme Court, incoming mediations for insurance disputes increased.

The increase is concentrated into few "outliers", i.e. mediation bodies showing an anomalous and extremely high percentage of proceedings that end in "no participation" (99%).

Insurance contracts	
Insurance contracts "outlier"	
	Total

January 1st - December 31st 2020				
INITIAL PENDING	INCOMING	RESOLVED	FINAL PENDING	
6.956	11.451	11.170	7.237	
5.977	112.019	107.761	10.235	
12.933	123.470	118.931	17.472	

% Variation 2020 vs 2019 -8,0% 3,1% 2,0%

In the following analysis the "outlier" bodies are not considered

Data by subject matter: focus on cases related to COVID containment measures

2020

To	ta
reach of contractual obligations due to COVIE ontainment measures d.l.6 / 20 art. 3 co. 6bis nd 6ter)
Other proceedings (non mandatory mediations)	
inancial contracts	
ank contracts	
nsurance contracts	
ibel	
Medical malpractice damages	
usiness rents	
oans	
ease	
amily covenants and agreements	
Vills and inheritance	
artition	
roperty	
ondominium	

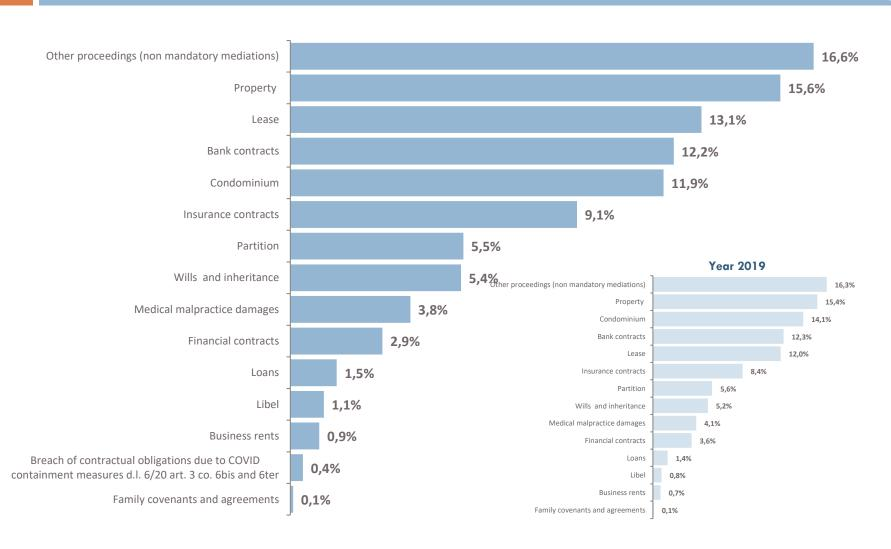
January 1 st – December 31 st 2020				
INITIAL PENDING	INCOMING	RESOLVED	FINAL PENDING	
13.492	14.910	12.911	15.491	
18.292	19.573	16.705	21.161	
7.194	6.913	5.926	8.181	
5.723	6.818	5.656	6.884	
182	110	93	199	
10.435	16.424	14.053	12.807	
1.295	1.854	1.646	1.504	
1.583	1.157	978	1.762	
4.963	4.796	4.396	5.363	
829	1.339	1.168	1.000	
6.956	11.451	11.170	7.237	
16.902	15.318	12.954	19.266	
3.229	3.679	3.475	3.432	
20.497	20.908	18.112	23.293	
	504	195	309	
111.572	125.754	109.437	127.889	

In 2020, incoming mediations related to the COVID containment measures were 1.068, equal to 1% of the total

The data is the sum of **504** cases in the specific matter "Breach of contractual obligations due to COVID containment measures d.l.6 / 20 art. 3 co. 6bis and 6ter" introduced in the third quarter of 2020, and **564** cases related to COVID containment measures in already existing matters.

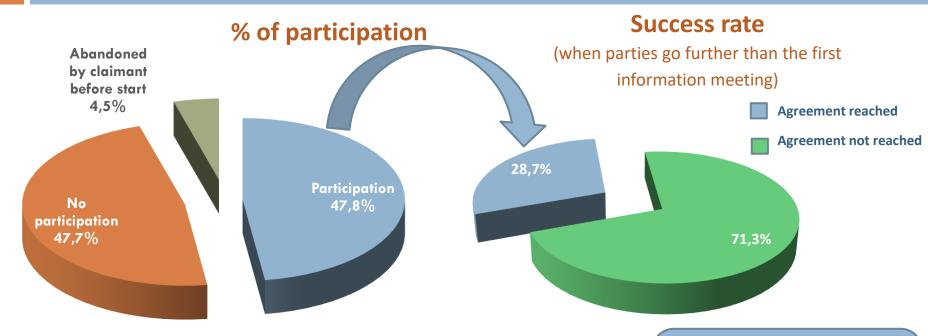
202C

Incoming mediations by subject



Success rate





	03/2011 - 12/2012	2013	2014	2015	2016	2017	2018	2019	2020
Participation	27,0%	32,4%	40,5%	44,9%	46,9%	48,2%	50,4%	49,2%	47,8%
Success rate	43,9%	42,4%	24,2%	22,6%	23,7%	25,4%	27,3%	28,6%	28,7%

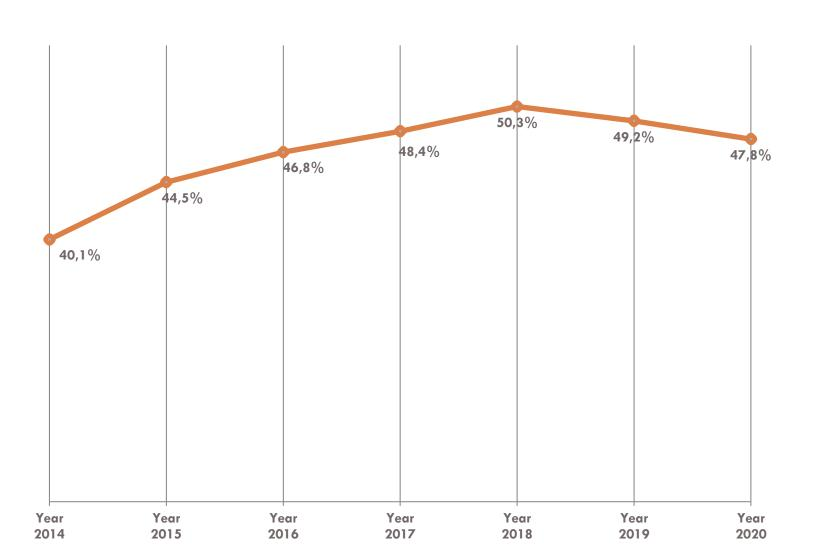
From an analysis carried out on a part of organisms it appears that the success rate rises to 46,7% if the parties agree to sit at the mediation table even after the first meeting introduced with Law 98/2013.

2020

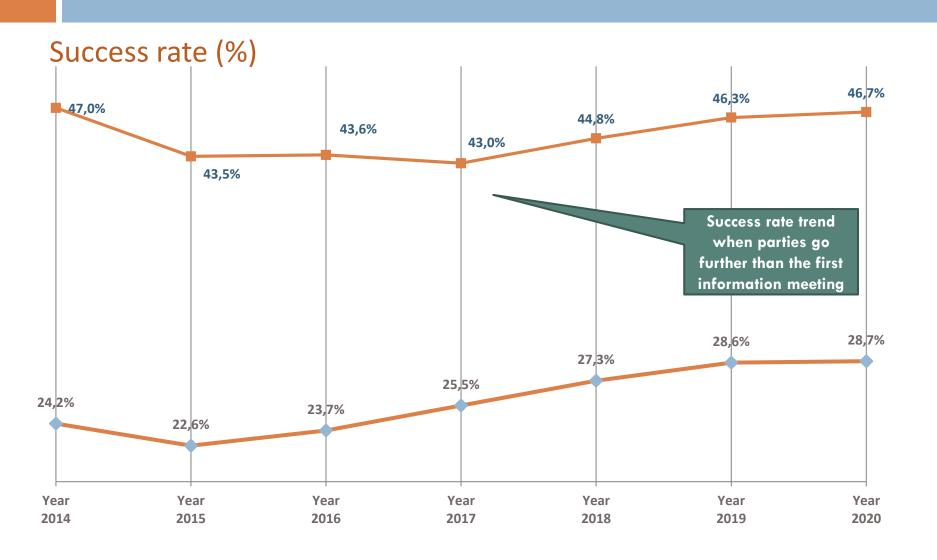
Participation by subject

Subject	% of participation
Breach of contractual obligations due to COVID containment measures d.l.6 / 20 art. 3 co. 6bis and 6ter	70,3%
Wills and inheritance	64,2%
Partition	59,7%
Property	56,8%
Business rents	55,3%
Lease	55,1%
Condominium	52,4%
Family covenants and agreements	51,4%
Bank contracts	48,0%
Other proceedings (non mandatory mediations)	46,5%
Loans	43,1%
Medical malpractice damages	39,8%
Libel	39,5%
Financial contracts	38,9%
Insurance contracts	13,1%

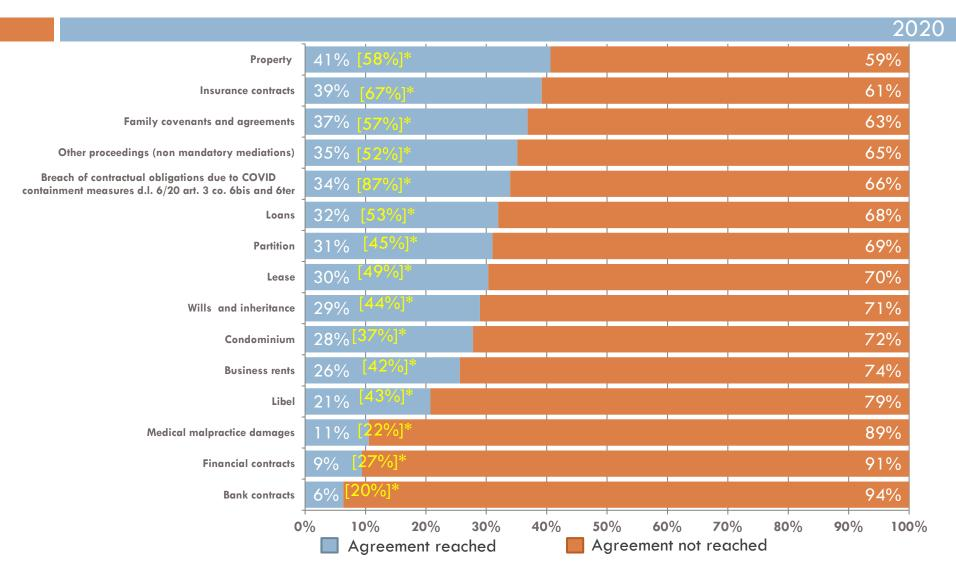
Rate of Counterparty Participation in a Mediation Process



Trend of success rates

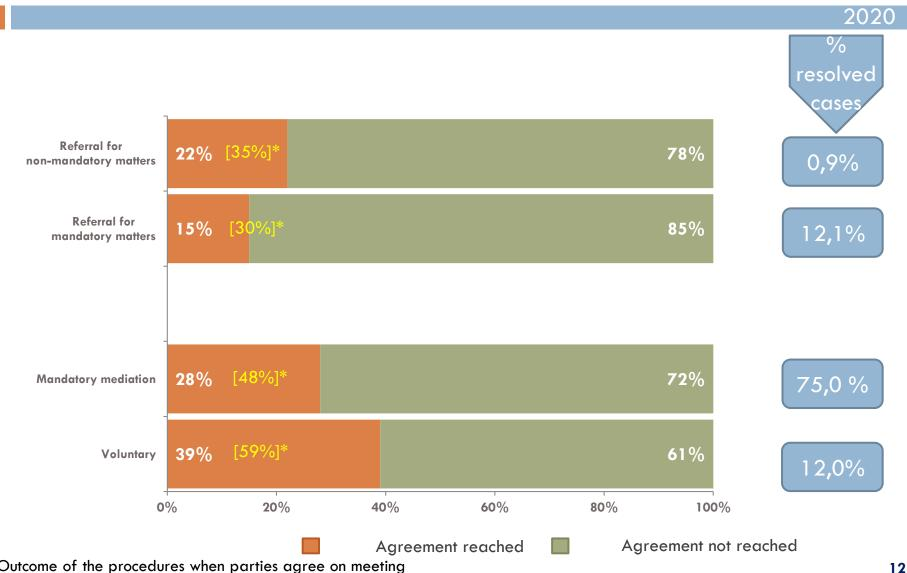


Success rate by subject



^{*} Outcome of the procedures when parties agree on meeting

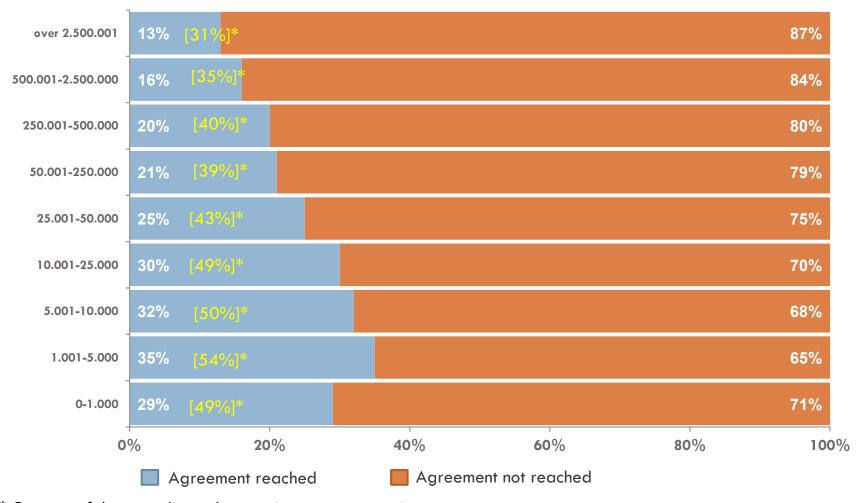
Success rate by Type of Referral



^{*} Outcome of the procedures when parties agree on meeting

Categories of mediation – resolved cases





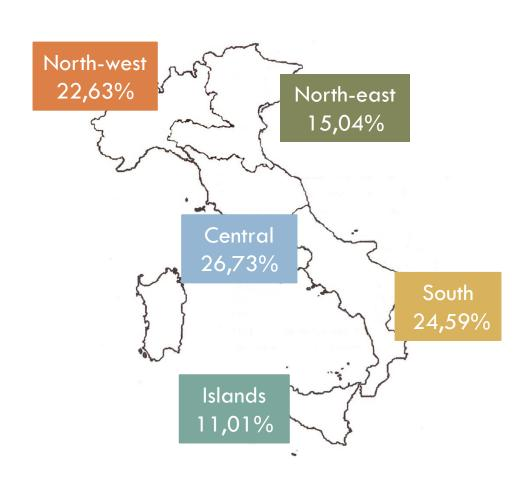
^{*} Outcome of the procedures when parties agree on meeting

Success rate by type of mediation body

				Sample Survey		
Type of mediation organization	Number of organizations as of 31.12.2020	Resolved	Success rate including cases where the other party did not participate in the process	Success rate including only cases in which both parties participated in meetings following the first information one		
CHAMBERS OF COMMERCE	75	9.420	28,0%	49,7%		
PRIVATE ORGANIZATIONS	359	64.019	32,3%	53,7%		
BAR ASSOCIATIONS	105	35.352	24,04%	38,1%		
OTHER PROFESSIONAL ASSOCIATIONS	39	646	33,2%	58,9%		
Total	578	109.437	28,7%	46,7%		

Geography of mediations

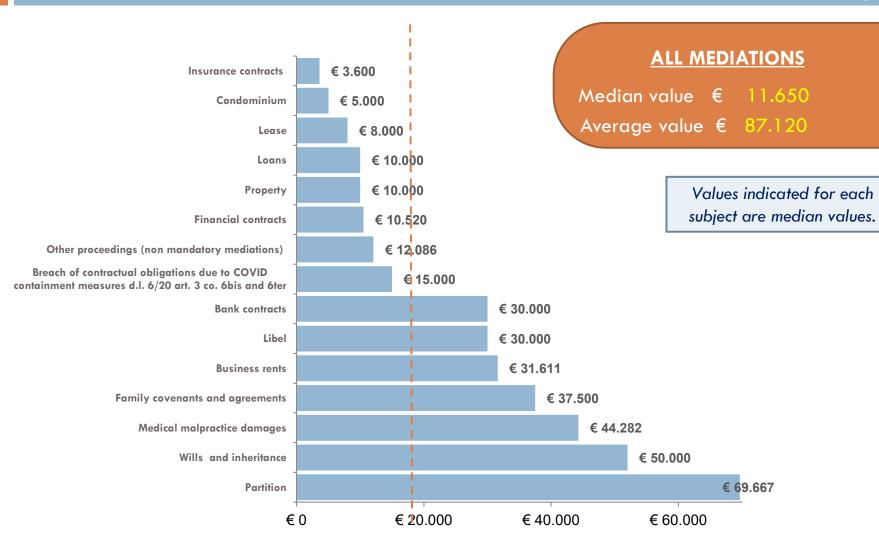
2020



REGIONS	%
LAZIO	14,1%
LOMBARDY	13,2%
CAMPANIA	10,3%
TUSCANY	10,0%
SICILY	8,3%
EMILIA-ROMAGNA	6,7%
PIEDMONT	6,2%
PUGLIA	5,7%
VENETO	5,5%
CALABRIA	4,0%
ABRUZZO	3,2%
LIGURIA	2,9%
SARDINIA	2,7%
FRIULI-VENEZIA GIULIA	1,5%
MARCHE	1,3%
UMBRIA	1,3%
TRENTINO-ALTO ADIGE	1,3%
BASILICATA	1,0%
MOLISE	0,4%
VALLE D'AOSTA	0,3%

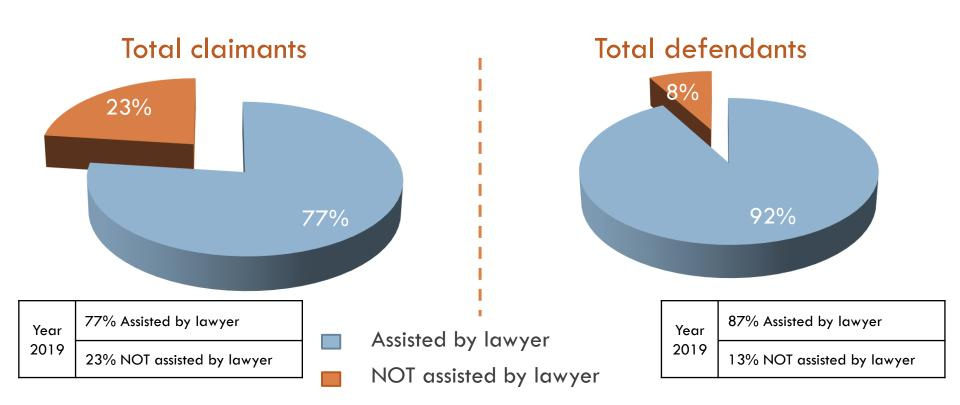
Analysis made with a sample of resolved cases

Economic value of mediation disputes



Lawyer's assistance in voluntary mediation

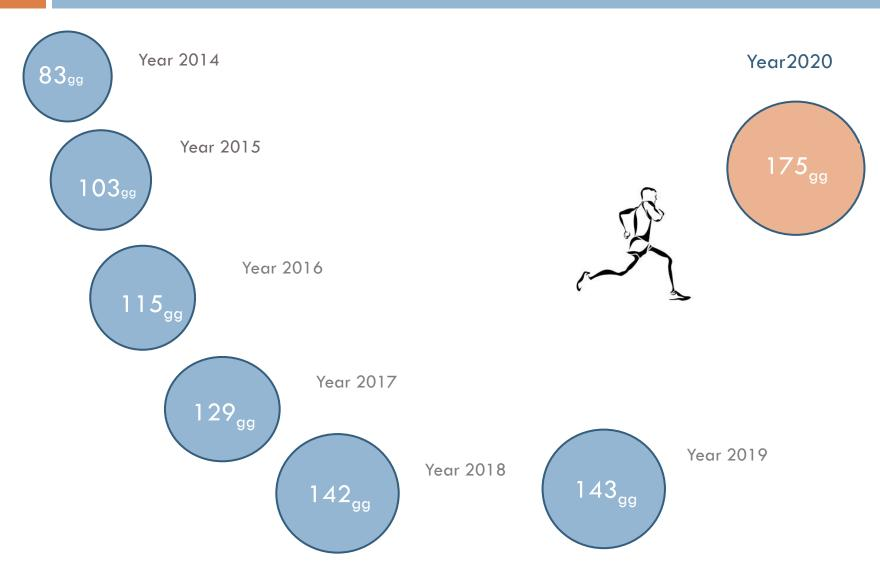
2020




From September 21st 2013 the assistance of parties by lawyers is mandatory for all mandatory mediations

Days in mediation

(Cases when an agreement is reached)



Ministero della Giustizia



Direzione Generale di Statistica e Analisi Organizzativa

Document available at https://webstat.giustizia.it